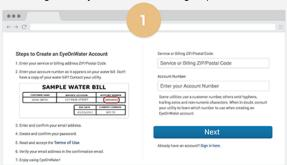


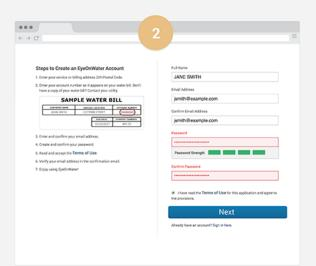
See Your Water Usage

Follow these simple instructions to see your water usage information online.

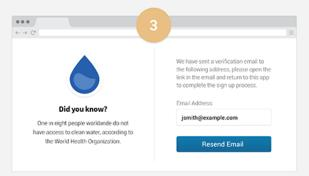
NOTE: Download the EyeOnWater mobile app FIRST if using this on your cell and click Sign Up



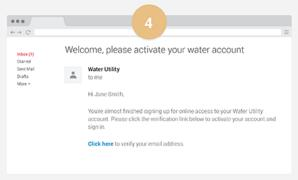
Visit https://eyeonwater.com/signup to create your online account. Enter your service or billing ZIP/postal code and your account number.



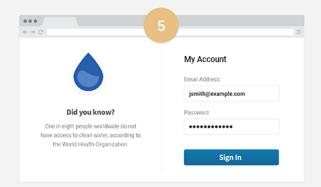
Enter your name and email address. Confirm the address, and then create and confirm a password. Passwords must be 8 to 16 characters long.



Check your email for the verification message that has just been sent.



Click on the link in the email to verify your email address.



After clicking the link in your email, enter your email address and password to sign in.



Once you're logged in, you'll be able to view your water consumption and even set a leak alert.